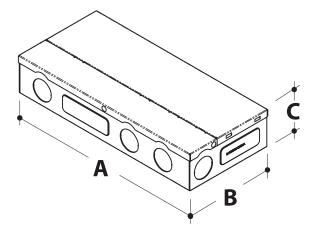
PDCU-D Pure DC® Universal Power Supply - Installation Instructions

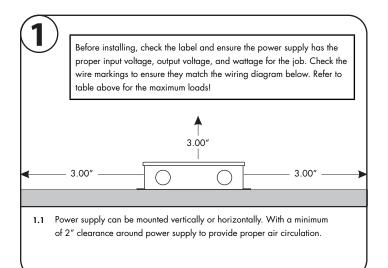
Models PDCU-D-96-24 & PDCU-D-3x94 -24

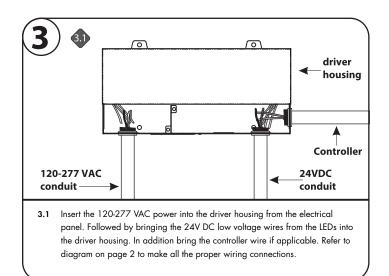
Please read all instructions prior to installation and keep for future reference!

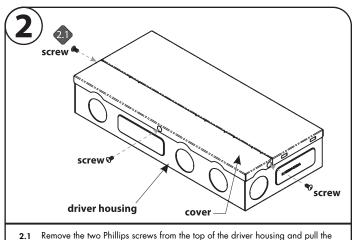
This power supply is to be installed in accordance with Article 450 of the National Electrical Code. The power supply must be installed in a well ventilated area and free from explosive gasses and vapors. Proper operation requires the free flow of air. As this power supply is hardwired, it should only be installed by a qualified electrician. UL class 2 recognized



MODELS	PDCU-D-96-24	PDCU-D-3x96-24
MAX Load	96 watts	3x96 watts
A. Length	8.25″	9.50″
B. Width	4.10″	6.00″
C. Depth	1.56″	1.56″
Net Weight	2.2 lbs	4.4 lbs







cover off to expose the driver wires.

REVO.1 02132024

1/2

🖓 💵 🛄 Umir 7777 Merrimac Ave Niles, IL 60714 T 224.333.6033 F 224.757.7557 info@luminii.com www.luminii.com

PDCU-D Pure DC® Universal Power Supply - Installation Instructions

Models PDCU-D-96-24 & PDCU-D-3x94 -24

Please read all instructions prior to installation and keep for future reference!

This power supply is to be installed in accordance with Article 450 of the National Electrical Code. The power supply must be installed in a well ventilated area and free from explosive gasses and vapors. Proper operation requires the free flow of air. As this power supply is hardwired, it should only be installed by a qualified electrician. UL class 2 recognized



2/2

F 224.757.7557 info@luminii.com www.luminii.com

